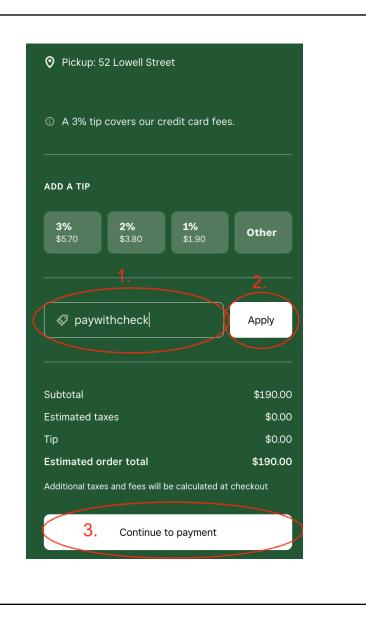
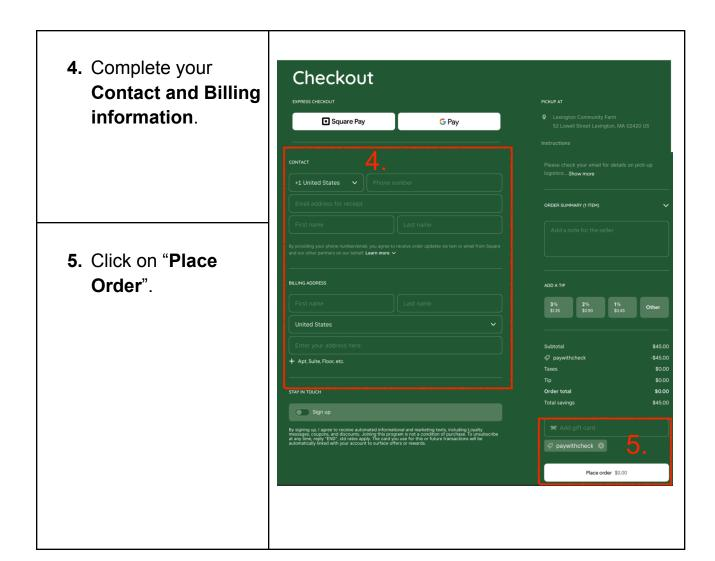
Follow these step-by-step instructions to ORDER and PAY for CSAs by check.

ORDER: Check Out, Apply Coupon Code and Place Order

- At checkout, enter coupon code "paywithcheck" in the "Add coupon or gift card" field.
- 2. Click "Apply". At this time, your order total should be \$0.
- After reviewing information, Click
 "Continue to payment"





Until you successfully click on "Place Order", we will not receive your order.

See below to complete payment for your order by check within 7 days.

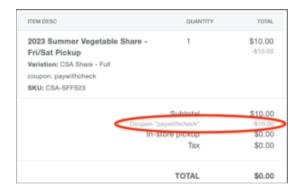
PAY: Write and Send Check within 7 days

After successfully placing your order, you will receive a confirmation email, including the amount due, an order number and a link back to these complete instructions.

- 1. Make Check out to "Lexington Community Farm"
- Write the order number from top right corner of your confirmation email on the Memo line of your check. This will ensure that we credit the correct order.



3. Make check out for the total amount due; this is the "paywithcheck" amount shown on your confirmation email.



4. Mail your check as soon as possible to:

LexFarm
P.O. Box 554
Lexington, MA 02420

Full Payment must be received within seven (7) days for us to hold your order. After we receive your check, we will send you a formal invoice acknowledging your payment and reserving your CSA share(s).

Email csa@lexfarm.org with questions.